



Koninklijk Nederlands
Meteorologisch Instituut
Ministerie van Verkeer en Waterstaat

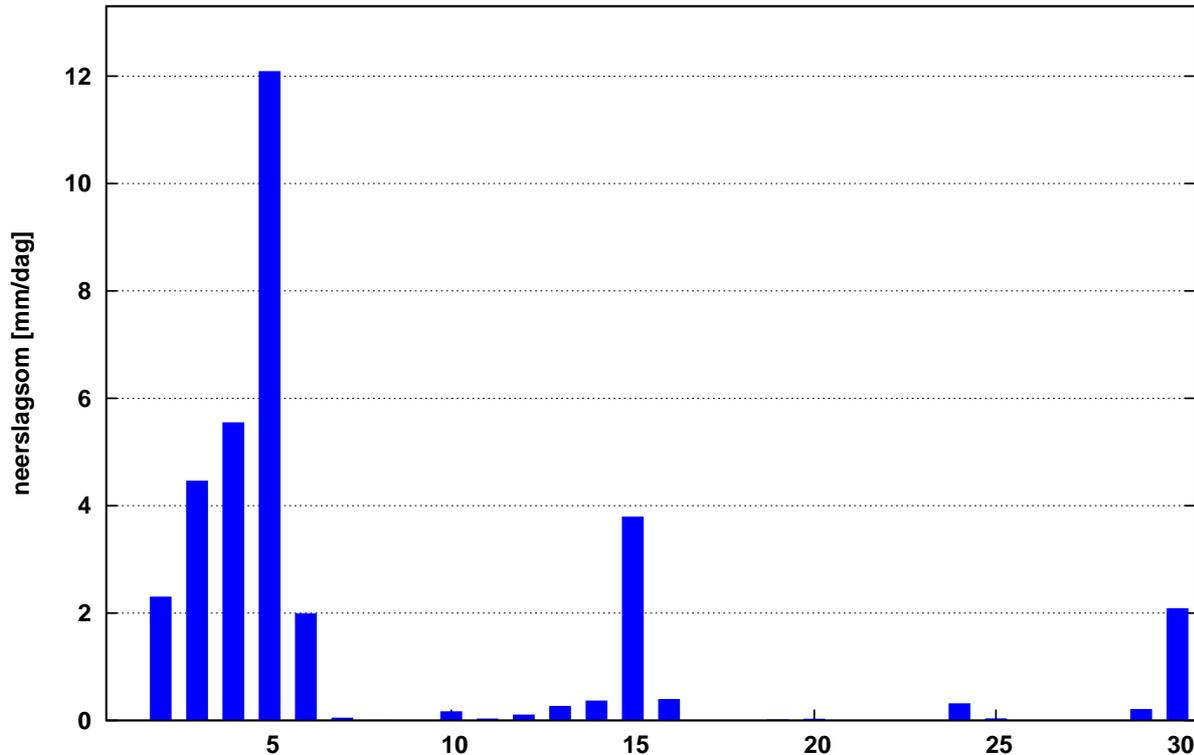
Maandoverzicht neerslag en verdamping in Nederland

september 2009



Landelijk gemiddelde dagelijkse neerslagsom september 2009 (gebaseerd op 326 stations)

Maandsom: 34 mm Normaal: 75 mm



In het Maandoverzicht neerslag en verdamping in Nederland (MONV) zijn dagelijkse gegevens van neerslag, verdamping, potentieel neerslagoverschot en sneeuwdagen opgenomen. Daarnaast worden decade- en maandwaarden vermeld. De metingen worden verricht op ca. 325 KNMI-neerslagstations en 25 KNMI meteorologische stations, alwaar uit metingen van temperatuur en straling de referentie-gewasverdamping wordt berekend. Het MONV is ruim 75 jaar uitgegeven als KNMI-periodiek en wordt sinds 2009 verspreid via internet (<http://www.knmi.nl/klimatologie/monv>).

KNMI
Klimaatdata en -advies
Postbus 201
3730 AE De Bilt
e-mail: Klimaatdesk@knmi.nl

SEPTEMBER 2009

NEERSLAG 8-8 UUR (MM)

NR	DISTRICT 1													DISTRICT 2							
	10	11	12	15	16	17	18	19	21	22	24	25	26	61	64	65	66	67	68	69	
DAG	W.TER HOL LUM	SCHIER SHEL LING	SCHIER MONNIK OOG	OOST VLIE LAND	PETTEN	DEN BURG	NES AME LAND	DE COCKS DORP	CAL LANTS OOG	DE KOOG	VLIE LAND	DE KOOY	FOR MERUM	SKRINS	SNEEK	MAK KUM	HAR LINGEN	DOK KUM	ST ANNA PAR.	APPEL SCHA	
1
2	5.4	7.4	1.3	4.3	.	.	3.8	1.5	.	0.4	3.1	.	3.0	.	0.1	1.6	0.3	1.0	1.5	7.0	
3	4.6	7.5	4.4	8.0	4.5	6.4	3.3	10.6	4.0	11.6	7.5	4.9	7.5	5.5	4.5	8.2	6.6	4.6	3.5	2.4	
4	6.5	7.3	9.4	12.0	4.0	4.0	8.4	5.7	6.4	4.7	7.0	2.8	9.7	6.0	6.7	5.6	9.8	7.7	7.4	4.5	
5	12.1	13.7	10.2	10.0	9.8	15.2	18.6	7.5	14.1	6.4	10.4	18.0	12.4	12.1	20.9	4.4	9.5	24.1	14.1	7.5	
6	1.8	0.9	7.6	.	0.3	0.2	7.6	.	0.3	0.2	.	1.0	2.9	1.2	1.2	0.7	0.6	9.0	0.4	4.7	
7	.	.	0.2	.	.	.	0.1	0.3	.	.	
8	
9	
10	
11	
12	0.1	0.3	0.2	.	.	0.2	.	.	.	0.1	.	.	.	0.2*	0.4	0.1	.	1.2	.	0.7	
13	0.5	0.8	.	.	0.4	0.6	0.4	0.6	.	0.6	0.2	0.3	0.4	0.3*	0.4	0.2	0.4	0.7	0.4	.	
14	0.2	0.2	0.2	.	0.1	.	.	0.1	.	.	0.1	0.2	0.6	
15	0.2	1.8	
16	0.1	0.1	
17	
18	
19	
20	0.1	0.4	.	4.8	.	0.2	.	0.5	.	0.7	0.6	.	0.5	
21	
22	0.2	0.1	0.2	.	.	0.1	0.1	0.1	0.2	.	
23	
24	0.1	
25	
26	
27	
28	
29	0.6	1.0	0.9	1.5	.	.	0.9	0.1	.	.	1.0	.	3.0	1.0	0.2	.	0.4	1.0	1.6	1.5	
30	2.6	1.5	2.0	3.1	2.5	3.0	3.0	3.1	2.6	3.6	3.1	2.9	3.1	4.6	3.9	3.2	3.5	2.0	4.2	4.0	
I	30.4	36.8	33.1	34.3	18.6	25.8	41.8	25.3	24.8	23.3	28.0	26.7	35.5	24.8	33.4	20.5	26.8	46.7	26.9	26.1	
NORM	26.3	27.4	24.6	25.5	26.2	25.4	26.4	28.0	27.0	26.6	25.8	25.4	
II	0.9	1.7	0.4	4.8	0.5	1.0	0.4	1.3	.	1.4	1.1	0.5	0.9	0.5*	0.8	0.4	0.4	1.9	0.4	3.1	
NORM	27.7	28.1	31.0	29.1	33.7	32.4	27.3	28.9	32.0	32.6	29.1	30.7	.	28.8	25.7	26.5	28.1	27.2	26.5	.	
III	3.4	2.6	2.9	4.6	2.6	3.0	3.9	3.2	2.6	3.6	4.1	2.9	6.3	5.6	4.1	3.3	4.0	3.1	6.0	5.5	
NORM	31.0	33.4	27.4	33.2	27.9	32.9	32.5	36.2	31.5	36.8	32.9	31.1	.	26.9	28.3	28.7	30.1	32.1	24.2	.	
MND	34.7	41.1	36.4	43.7	21.7	29.8	46.1	29.8	27.4	28.3	33.2	30.1	42.7	30.9	38.3	24.2	31.2	51.7	33.3	34.7	
NORM	85.0	88.9	83.0	87.8	87.8	90.7	86.2	93.1	90.6	96.0	87.8	87.2	.	80.4	76.8	80.6	85.0	84.3	75.3	.	

DISTRICT 2

NR	DISTRICT 2																				
	70	73	75	76	77	78	79	80	81	82	84	85	86	87	89	90	91	166	171	326	338
DAG	OUDE MIRDUM	DRACH TEN	OLDE HOLT PADE	KORN WERDER ZAND	KOLLUM	HER BAYUM	HEEG	STA VOREN	JOURE	GORRE DIJK	EZUMA ZIJL	LEEU WARDEN	NIJ BEETS	BER GUMER DAM	AK KRUM	EERNE WOUDE	TER NAARD	MARUM	AN JUM	FREDE RIKS OORD	GIET HOORN
1
2	.	.	3.0	1.8	0.9	2.6	.	0.1	0.1	0.7	0.2	2.3	0.1	.	.	0.1	0.6	0.2	1.0	6.0	2.2
3	6.5	5.1	5.7	5.4	4.9	4.8	6.0	5.4	3.1	4.7	4.9	5.8	3.5	3.3	3.8	3.4	4.0	3.6	6.5	7.0	1.5
4	6.7	7.4	7.9	4.5	15.6	6.7	9.6	4.4	12.4	8.2	8.0	10.5	12.6	5.1	9.6	5.0	6.9	9.8	7.5	4.6	4.5
5	16.3	11.2	9.2	10.4	23.2	10.0	10.5	9.1	14.7	11.8	24.1	16.3	16.2	13.8	12.8	14.3	21.6	15.2	27.4	12.6	13.0
6	1.0	3.3	2.1	0.4	9.1	0.4	1.0	0.5	1.7	2.1	12.5	0.6	1.1	3.0	1.2	1.0	17.4	11.6	10.6	0.7	0.1
7	.	.	0.1	.	0.2	0.2	0.2	.	.
8
9
10
11
12	0.2	0.2	0.7	.	0.4	.	1.2	0.2	0.8	.	.	0.3	0.7	0.8	0.7	0.3	0.7	.	0.4	0.4*	0.2
13	0.1	0.3	0.3	0.8	0.9	0.5	0.5	0.4	.	.	1.0	0.3	0.4	0.8	0.1	0.3	0.5	.	0.4	.	0.1
14	0.2	.	0.3	.	0.9	0.3	.	.	0.4	.	.	.	0.2	0.6	.	0.2*	1.1
15	0.4	0.2	2.0	0.8	1.0*	1.2
16	.	0.1
17	0.2	.	0.2
18
19
20	0.4
21
22	.	.	.	0.2	0.2	0.1	0.1
23
24	0.3	0.2
25
26
27
28
29	0.6	0.8	0.2	.	2.2	1.1	.	0.4	.	1.0	2.0	1.1	0.5	1.6	1.1	0.8	0.9	1.0	1.0	.	0.4
30	5.3	4.5	2.4	2.5	2.6	2.8	3.6	1.0	3.0	3.5	1.5	2.3	2.3	2.5	2.8	2.5	2.1	3.4	3.9	1.5	1.8
I	30.5	27.0	28.0	22.5	53.9	24.5	27.1	19.5	32.0	27.5	49.9	35.5	33.5	25.2	27.4	23.8	50.5	40.4	53.2	30.9	21.3
NORM	22.4	23.4	22.3	24.9	25.5	.	23.7	22.7	21.9	23.5	25.1	25.2	23.3	24.0	.	23.4	25.1	26.0	.	21.6	21.9
II	0.9	0.8	3.3	0.8	2.2	0.8	1.7	0.6	2.0	0.4	1.0	0.6	1.3	1.8	0.8	0.8	1.2	0.6	0.8	1.6*	2.6
NORM	27.1	28.1	27.2	26.9	28.6	.	28.4	27.8	27.1	27.8	27.1	27.3	27.1	29.5	.	29.1	27.1	25.9	.	26.9	25.1
III	6.2	5.3	2.6	2.7	5.0	4.0	3.6	1.6	3.0	4.5	3.6	3.4	2.8	4.1	3.9	3.3	3.0	4.4	4.9	1.5	2.2
NORM	23.7	26.5	26.4	28.2	28.5	.	27.0	24.6	26.4	27.3	26.9	28.9	26.9	28.5	.	28.4	28.5	25.7	.	25.7	24.6
MND	37.6	33.1	33.9	26.0	61.1	29.3	32.4	21.7	37.0	32.4	54.5	39.5	37.6	31.1	32.1	27.9	54.7	45.4	58.9	34.0	26.1
NORM	73.2	78.0	75.9	80.1	82.6	.	79.1	75.1	75.4	78.6	79.1	81.4	77.3	82.0	.	80.8	80.7	77.6	.	74.2	71.6

DISTRICT 2		DISTRICT 3																			
NR	353	134	135	136	139	140	141	142	143	144	145	147	148	150	151	152	153	154	155	156	
DAG	BLOK ZIJL	MIDDEL STUM	WOL TER SUM	EZIN GE	GRO NINGEN	ASSEN	DELFI ZIJL	WARF FUM	FINS TER WOLDE	TER APEL	ZOUT KAMP	VEEN DAM	SAPPE MEER	UIT HUI ZEN	ROODE SCHOOL	GIETER VEEN	WIN SCHO TEN	EENRUM	EEXT WEDDE	VLAGT WEDDE	
1
2	5.5	1.8	8.6	0.6	9.7	4.8	5.1	0.5	3.0	1.5	.	2.5	4.1	3.2	2.3	2.0	3.3	0.8	2.8	1.5	
3	3.0	3.5	4.4	3.5	2.1	2.4	2.8	2.9	4.7	2.0	5.1	3.1	1.9	2.0	2.0	5.7	6.2	3.0	5.7	2.8	
4	5.1	5.1	11.8	4.6	14.3	2.4	4.3	22.1	7.4	1.6	21.1	6.8	8.1	17.5	18.0	1.1	1.5	22.0	1.0	0.8	
5	18.5	10.9	12.8	23.7	14.5	8.3	21.0	17.4	13.2	3.7	24.8	12.1	12.8	14.5	14.1	8.5	10.9	23.4	8.2	8.1	
6	.	16.2	9.3	4.6	18.7	7.4	9.3	8.0	7.3	6.0	8.6	10.6	17.5	11.5	16.6	9.9	6.0	10.0	10.6	8.6	
7	0.2	.	0.6	0.5	.	.	.	0.2	.	.	0.1	.	.	.	0.5	.	.	0.2	0.1	.	
8
9
10	0.2
11	.	.	.	0.5	0.2	.	.	0.2
12	0.4	0.7	0.7	0.3	0.4	0.3	0.6	0.4	.	0.4	.	0.1	0.3	1.4	0.5	.	.	.	0.1	0.2	
13	.	0.2	.	0.1	.	.	0.7	0.1	0.7	0.2	.	.	.	0.6	.	.	0.1	.	0.3	0.2	
14	0.1	.	.	.	0.6	0.4	0.1	0.4	0.3	0.9	.	1.1	0.9	.	.	0.8	0.4	0.2	1.7	0.5	
15	0.5	.	0.4	0.4	0.4	4.3	0.5	0.2	2.0	3.0	.	1.7	0.1	0.4	0.9	3.9	2.4	.	1.5	1.7	
16	0.1	.	.	0.3	0.2	.	.	0.2	0.2	.	.	0.3	
17
18	0.1	.	.
19
20
21
22
23	0.1
24	.	0.1	.	.	.	0.1	0.1	0.2	.	.
25
26	0.2	.	.
27
28	0.1	.	.
29	0.3	0.8	1.8	0.9	1.6	1.2	0.5	0.2	0.1	.	1.4	1.7	1.5	1.0	1.3	1.1	0.7	1.5	1.2	1.0	
30	1.9	9.2	13.1	3.7	1.2	3.2	4.4	5.5	5.5	5.0	3.6	4.3	6.1	6.0	6.5	7.1	6.0	12.0	7.3	5.8	
I	32.3	37.5	47.5	37.5	59.3	25.5	42.5	51.1	35.6	14.8	59.7	35.2	44.4	48.7	53.5	27.2	27.9	59.4	28.4	21.8	
NORM	21.8	.	.	.	25.4	23.3	23.5	24.9	23.0	21.6	23.1	22.3	23.6	26.2	22.1	21.9	22.3	24.6	24.9	21.9	
II	1.0	0.9	1.1	1.3	1.6	5.0	1.9	1.3	3.1	4.5	.	3.2	1.5	2.4	1.4	4.9	3.1	0.2	3.7	2.9	
NORM	26.5	.	.	.	26.3	26.6	28.0	28.7	26.1	25.1	28.1	25.0	27.9	31.8	29.6	25.4	24.8	29.2	28.0	25.3	
III	2.2	10.1	14.9	4.6	2.8	4.5	4.9	5.7	5.6	5.0	5.1	6.1	7.6	7.0	7.8	8.2	6.7	13.5	9.0	6.8	
NORM	25.7	.	.	.	23.1	21.3	22.0	26.0	20.2	17.7	27.8	19.6	21.7	26.8	24.4	20.8	20.2	26.6	22.6	17.2	
MND	35.5	48.5	63.5	43.4	63.7	35.0	49.3	58.1	44.3	24.3	64.8	44.5	53.5	58.1	62.7	40.3	37.7	73.1	41.1	31.5	
NORM	74.0	.	.	.	74.8	71.3	73.4	79.7	69.4	64.4	79.1	66.9	73.1	84.8	76.2	68.1	67.3	80.4	75.5	64.4	
DISTRICT 3										DISTRICT 4											
NR	158	159	160	161	162	163	164	172	323	337	217	221	222	223	224	226	227	228	230	233	
DAG	ONNEN	NIEUW BUINEN	VEEN HUI ZEN	EELDE	NIE KERK	RODEN	ZEE RIJP	NIEUW OLDA	LAAG HA LEN	SCHOON LOO	HEILOO	ENK HUI ZEN	HOORN	SCHIEL LING WOUDE	EDAM	WIJK A/ZEE	ANNA PAU LOWNA	SCHA GEN	ZAAAN DIJK	ZAAAN DAM H'BRG	
1
2	5.4	1.4	9.5	7.9	0.1	2.9	3.8	3.5	2.7	3.0	1.0	0.8	0.3	0.9	2.0	0.2	.	.	4.2	1.5	
3	1.7	4.5	2.5	2.0	2.7	5.9	4.4	3.4	3.5	6.3	6.4	6.5	8.6	7.7	4.5	9.0	4.5	4.4	7.2	5.6	
4	9.0	1.2	14.9	11.6	7.6	18.2	5.5	8.0	2.1	3.1	3.5	5.6	4.8	8.6	7.5	4.8	8.3	5.6	4.3	8.3	
5	15.1	5.9	9.4	11.9	25.3	18.0	11.3	14.0	10.0	13.8	21.9	12.9	8.1	20.1	27.9	12.5	15.8	10.3	18.0	22.3	
6	12.6	8.0	4.9	6.5	12.0	5.4	9.9	16.0	3.9	1.7	0.7	0.3	0.8	0.2	0.3	0.5	1.2	0.3	0.5	0.3	
7	0.1	0.2	0.7	.	.	0.1	.	.	0.2	0.6	0.2	.	.	0.4	0.3	
8
9
10
11	.	.	0.1
12	.	0.2	0.5	0.3	.	1.0	1.3	.	0.4	.	0.1	0.3	.	
13	0.1	.	0.2	0.4	0.7	0.3	0.5	0.8	0.1	0.2	0.3	.	.	0.3	.	.	0.3	.	0.1	.	
14	0.5	0.4	0.4	0.9	.	0.2	.	.	0.8	1.1	0.3	.	.	0.4	0.2	.	0.1	.	0.3	.	
15	.	1.5	0.1	0.4	0.3	1.3	0.2	0.3	0.4	0.8	1.3	0.7	0.1	0.2	0.2	0.6	
16	0.4	.	.	0.6	0.7	1.0	.	.	.	0.2	0.6	
17
18
19
20
21
22	.	.	.	0.1	0.1
23
24	0.2	0.1	0.3	.	.	0.2	0.1	.	0.1	.
25	.	.	.	0.1	0.2	.	0.1	.	0.1	.	0.2
26
27	0.1
28	0.1
29	1.1*	0.7	0.8	1.4	1.7	1.6	1.0	0.5	0.9	0.6	0.3	0.2	.	.	.	0.1	.	0.1	.	.	
30	3.2	10.1	3.0	6.4	5.0	3.7	5.0	5.5	3.2	7.6	1.1	1.1	0.6	1.6	2.0	1.3	3.8	3.3	1.5	1.8	
I	43.9	21.2	41.2	39.9	47.7	50.4	34.9	45.6	22.2	27.9	33.6	26.1	22.6	37.7	42.8	27.2	29.8	20.6	34.6	38.3	
NORM	23.3	22.1	24.2	22.6	23.6	25.4	25.1	.	24.2	.	26.7	22.8	22.1	27.9	25.7	24.1	27.5	27.5	24.6	26.0	
II	1.0	2.1	1.3	2.2	0.7	1.5	1.8	1.2	1.6	2.6	0.9	0.3	0.4	2.2	2.5	0.7	0.5	0.2	1.1	1.2	
NORM	27.6	25.6	27.9	26.1	26.6	27.4	28.0	.	26.7	.	36.7	28.5	28.6	29.2	27.9	31.9	31.1	32.3	29.9	31.2	
III	4.5*	10.8	3.8	8.0	6.7	5.4	6.0	6.0	4.1	8.2	1.7	1.3	0.7	1.9	2.1	1.3	4.5	3.4	1.6	1.9	
NORM	21.2	19.7	23.6	21.8	25.1	26.5	23.9	.	20.7	.	26.3	27.1	25.2	29.0	27.8	27.3	31.1	31.7	29.0	29.8	
MND	49.4	34.1	46.3	50.1	55.1	57.3	42.7	52.8	27.9	38.7	36.2	27.7	23.7	41.8	47.4	29.2	34.8	24.2	37.3	41.4	
NORM	72.2	67.3	75.7	70.5	75.3	79.3	77.0	.	71.6	.	89.7	78.4	76.0	86.1	81.4	83.3	89.7	91.5	83.5	87.0	

SEPTEMBER 2009

NEERSLAG 8-8 UUR (MM)

NR	DISTRICT 4														DISTRICT 5					
	234	235	236	238	239	240	242	249	251	252	255	257	263	256	317	344	348	352	356	359
DAG	BER GEN	CAS TRICUM	MEDEM BLIK	DE HAUKES	DEN OEVER	KREI LER OORD	PURMER END	HOOG KARS PEL	WEST BEEM STER	KOL HORN	OB DAM	HOOG WOUDE	ASSEN DELFT	MARK EN	MARK NESSE	TOLLE BEEK	EMMEL OORD	NA GELE	KUINRE	LEMMER BUMA
1
2	0.1	1.0	1.3	0.4	.	0.9	6.3	1.0	2.1*	.	0.7	.	3.1	0.5	5.1	1.3	3.0	4.7	3.0	.
3	4.3	9.0	7.7	5.0	5.3	6.5	5.9	7.5	9.6	4.7	3.6	8.0	7.6	5.6	2.9	2.9	3.2	2.4	5.2	2.3
4	4.5	5.6	6.8	5.5	5.5	6.5	5.6	5.5	7.2	5.4	5.5	5.0	3.4	9.4	4.3	7.6	6.9	9.3	6.2	6.8
5	24.3	17.3	12.8	13.9	10.1	12.0	35.6	19.6	27.6	9.7	10.2	8.0	19.0	30.7	15.2	9.3	11.5	11.3	19.1	14.5
6	1.2	0.4	0.2	0.6	1.0	1.4	0.9	0.4	0.4	0.3	0.5	.	0.3	0.3	1.0	0.1	0.4	0.2	0.6	0.6
7	0.5	0.2	0.3
8	0.1	0.3	0.2	0.4	.	.
9
10
11
12	.	.	0.3	0.5	0.2	.	0.3	.	0.3	.	0.2	0.1	.	.	0.3	0.6
13	0.3	.	0.2	.	0.3	0.3	0.1	0.8	0.3	0.2	0.3	0.1	.	0.3	0.7	0.3	0.5	.	0.2	0.2
14	1.2	0.8	.	0.6	.	0.1	0.1	.	0.2	.	0.2	0.2	.	0.3	0.7	0.6	0.2	0.4	0.3	0.7
15	0.2	.	.	0.1	0.4	.	0.1	.	0.4	0.7	0.6	0.5	0.4	0.5	0.1	0.9
16	.	0.3	0.5	0.2	.	0.1	.	.	.
17
18
19
20	0.3
21
22
23
24	0.1	.	0.1	0.3	.	0.1	0.2	.
25	.	.	0.2	0.2	.	0.2
26	0.2	0.1
27
28
29	.	0.2	.	.	0.1	0.2	.	.	0.3	.	.	.	0.3	0.2
30	1.7	1.1	2.7	2.9	2.8	3.0	2.0	1.2	1.5	2.5	1.8	2.0	1.4	2.8	3.3	4.0	3.6	4.1	2.4	2.2
I	34.4	33.3	28.8	25.4	21.9	27.3	54.8	34.0	46.9*	20.1	20.5	21.0	33.6	46.8	28.6	21.5	25.2	28.3	34.1	24.2
NORM	28.3	27.4	23.9	26.7	25.5	23.1	29.7	21.8	26.1	26.0	24.1	22.2	23.3	22.9
II	1.7	1.1	0.5	1.2	0.5	0.4	0.5	0.8	1.2	0.2	0.8	0.4	0.7	1.5	1.8	1.4	1.2	0.9	0.6	2.4
NORM	32.4	33.1	28.3	32.5	29.8	28.9	30.1	28.8	31.6	30.5	28.9	28.7	27.0	26.6
III	2.0	1.4	3.0	2.9	2.9	3.0	2.0	1.2	1.7	2.8	2.0	2.3	1.4	2.8	3.6	4.0	3.6	4.1	2.9	2.4
NORM	30.4	28.6	28.4	30.9	29.9	28.0	30.0	23.9	28.1	32.5	24.9	24.0	26.1	24.8
MND	38.1	35.8	32.3	29.5	25.3	30.7	57.3	36.0	49.8	23.1	23.3	23.7	35.7	51.1	34.0	26.9	30.0	33.3	37.6	29.0
NORM	91.1	89.1	80.6	90.1	85.2	80.0	89.9	74.4	85.8	89.0	77.9	74.9	76.4	74.3

NR	DISTRICT 5								DISTRICT 6											
	364	365	366	367	369	371	372	516	298	327	330	331	332	333	335	339	340	341	342	343
DAG	DRON TEN	SWIF TER BANT	BID DING HUIZEN	O.VAAR DERS DIEP	LELY STAD	ZEE WOLDE	ZEE WOLDE SW	HARDER WIJK	STEEN WIJKS MOER	DWIN GE LOO	ZWOLLE	DENE KAMP	HOOGE VEEN	EMMEN	IJSSEL MUIDEN	RHEE ZER VEEN	HEINO	ZWEE LOO	VILS TEREN	SCHOO NEBEEK
1
2	1.8	6.4	1.0	0.6	1.2	1.5	1.4	1.5	1.6	2.7	3.1	2.3	2.8	1.7	2.4	2.2	3.7	2.3	4.2	1.0
3	2.6	2.5	2.5	6.8	2.0	2.4	2.9	2.9	2.9	6.5	2.0	2.5	4.3	3.3	1.1	2.5	3.0	3.7	3.4	3.6
4	2.9	6.7	3.9	12.0	1.8	4.4	19.5	8.4	1.7	4.8	2.1	3.0	4.9	2.3	2.0	3.6	8.8	5.1	3.0	0.7
5	9.0	6.7	20.6	28.0	11.1	25.4	33.4	16.9	10.6	9.0	18.9	10.6	12.6	9.9	17.4	18.2	17.6	8.3	13.5	14.7
6	0.2	0.7	0.1	.	1.1	0.2	0.3	2.0	1.8	2.6	.	.	0.5	3.0	.	.	2.8	4.9	1.1	9.8
7	0.1	0.1	.
8	0.4
9
10	.	.	0.1	.	.	.	0.2	.	.	.	0.2	0.4	0.4	.	0.6	.
11
12	0.1	.	.	0.3	0.3	.	0.2	.	.	0.1	.	0.2	.	0.2
13	0.3	0.4	0.6	0.2	0.7	.	0.6	0.6	0.3	0.1	0.5	.	.	0.5	0.2	.	0.2	0.2	1.0	0.3
14	1.0	0.7	0.3	.	0.3	0.4	.	0.6	0.8	0.7	1.3	0.9	0.5	0.9	.	2.5	1.3	1.6	0.5	0.7
15	5.3	1.8	2.8	1.3	0.3	2.3	8.9	6.5	7.0	0.9	4.0	1.3	0.4	5.9	3.6	4.7	7.4	0.5	3.7	1.2
16	0.3	0.6	1.1	0.2	1.2	.	1.4	0.5	0.5	.	2.1	4.7	0.1	0.3	0.3	0.8	2.4	.	2.4	.
17	0.1
18
19
20
21
22
23	0.1	0.1
24	0.1
25
26
27
28
29	0.3	.	0.2	.	0.1	.	0.1	0.3	0.2	0.2	.	.	0.2
30	5.1	2.3	1.8	1.6	1.6	2.6	2.6	2.4	2.8	6.8	4.0	5.5	4.9	4.5	5.6	3.5	2.4	6.7	4.6	7.8
I	16.5	23.0	28.2	47.4	17.3	33.9	58.1	31.7	18.6	25.6	26.3	18.4	25.1	20.2	22.9	26.9	36.3	24.3	25.9	29.8
NORM	25.0	22.7	20.6	22.0	.	.	21.3	.	.	25.4	22.4	22.6	23.1	20.9	23.9	19.5	20.7	22.2	20.0	18.6
II	7.0	3.5	4.8	1.7	2.5	2.7	11.0	8.2	8.6	2.0	8.2	6.9	1.2	7.6	4.1	8.1	11.3	2.5	7.6	2.4
NORM	29.5	28.5	25.1	27.1	.	.	24.6	.	.	27.5	25.3	23.4	28.9	26.3	26.8	25.0	25.5	25.5	24.4	25.8
III	5.4	2.3	2.0	1.6	1.7	2.7	2.8	2.7	2.8	6.8	4.0	5.5	4.9	4.5	5.6	3.8	2.6	6.7	4.6	8.0
NORM	25.9	24.1	25.3	26.0	.	.	23.3	.	.	24.2	24.3	20.9	22.9	20.3	25.6	23.0	24.4	19.6	25.7	19.3
MND	28.9	28.8	35.0	50.7	21.5	39.3	71.9	42.6	30.0	34.4	38.5	30.8	31.2	32.3	32.6	38.8	50.2	33.5	38.1	40.2
NORM	80.4	75.4	71.0	75.1	.	.	69.1	.	.	77.1	72.0	66.9	74.9	67.6	76.3	67.5	70.6	67.3	70.2	63.6

SEPTEMBER 2009

NEERSLAG 8-8 UUR (MM)

DISTRICT 6															DISTRICT 7						
NR	345	349	354	358	361	362	664	665	668	670	672	675	681	687	225	229	426	435	437	438	
DAG	VROOMS HOOP	KLA ZIENA VEEN	DE DEMS VAART	ROU VEEN	TUB BERGEN	RUINER WOLD	AL MELO	EN SCHEDE	HENGE LO (OV)	TWEN THE	HELLEN DOORN	WEER SELO	LET TELE	HOL TEN	OVER VEEN	ZAND VOORT	ZOE TER MEER	HEEM STEDE	LIJN DEN	HOOFD DORP	
1	0.2
2	1.9	1.0	3.3	3.4	2.2	2.5	1.5	1.6	1.8	2.0	2.2	2.0	2.6	2.9	2.5	0.7	0.2	1.2	0.8	3.0	
3	2.1	2.8	3.9	1.8	3.0	2.0	2.7	4.5	2.5	3.5	2.2	2.2	2.2	2.6	7.5	5.3	7.5	6.5	5.9	6.9	
4	11.0	0.8	2.0	2.6	11.1	3.5	3.7	0.9	1.9	3.8	13.8	3.3	2.5	2.1	7.3	5.3	13.3	4.8	7.1	5.6	
5	14.5	11.0	23.2	19.0	12.0	9.7	27.2	19.0	13.3	17.7	22.9	9.8	20.7	15.9	20.5	19.3	6.1	19.2	34.2	21.5	
6	0.7	2.7	.	0.1	0.8	.	1.7	9.1	1.2	2.5	2.0	1.3	1.7	5.8	1.4	4.4	0.1	1.3	0.8	1.4	
7	0.2	0.2	.	0.5	0.6	0.5	
8	
9	0.1	.	.	.	
10	0.9	0.6	0.1	0.7	0.3	0.5	0.4	
11	
12	0.8	.	.	0.4	.	0.4	0.3	.	.	0.3	.	.	.	0.4	.	0.1	
13	0.2	.	0.4	.	.	0.7	0.1	0.2	0.2	.	0.5	0.2	0.2	0.6	0.7	0.5	0.1	0.4	0.4	.	
14	1.3	2.0	0.3	0.8	1.0	1.0	0.9	2.7	0.5	1.8	0.7	1.5	1.1	0.5	0.1	.	0.1	0.2	.	0.3	
15	4.3	1.9	5.8	3.6	5.4	.	8.3	21.2	9.3	9.7	5.7	6.6	7.7	8.4	2.4	2.1	2.0	1.7	1.8	3.2	
16	3.2	0.9	0.6	0.7	4.7	.	3.1	2.9	2.6	3.9	4.3	2.9	2.6	3.1	0.1	.	.	0.3	0.2	0.3	
17	.	.	.	0.1	0.1	.	.	.	0.2	
18	0.1	
19	
20	
21	0.1	
22	
23	
24	
25	
26	
27	
28	
29	.	0.1	0.2	0.2	.	.	.	0.1	.	.	0.2	0.1	0.2	0.1	
30	2.5	4.2	2.7	3.3	2.0	3.5	2.5	3.3	1.2	2.5*	3.1	3.0	1.9	3.3	2.9	1.3	1.9	1.6	1.5	2.6	
I	31.1	18.3	32.4	26.9	29.1	17.7	36.8	35.1	21.3	29.6	43.8	18.9	30.4	29.7	39.4	35.4	27.3	33.5	49.4	38.9	
NORM	21.0	18.1	20.3	21.7	20.6	.	22.8	24.2	20.9	20.6	20.9	22.2	21.3	.	26.0	21.8	.	25.0	23.7	25.9	
II	9.8	4.8	7.1	5.6	11.1	2.1	12.4	27.0	12.6	15.4	11.6	11.3	11.6	12.9	3.5	2.6	2.2	3.0	2.4	3.9	
NORM	23.9	24.1	25.0	26.7	24.2	.	22.7	25.3	24.8	24.6	23.3	25.8	23.4	.	32.7	32.3	.	29.3	31.3	31.3	
III	2.5	4.3	2.9	3.5	2.0	3.5	2.5	3.4	1.2	2.5*	3.3	3.2	2.1	3.3	2.9	1.3	1.9	1.6	1.5	2.7	
NORM	23.2	19.7	24.8	23.1	24.0	.	24.5	24.0	23.1	21.6	24.6	22.6	24.4	.	29.0	27.9	.	29.1	28.3	29.4	
MND	43.4	27.4	42.4	36.0	42.2	23.3	51.7	65.5	35.1	47.5	58.7	33.4	44.1	45.9	45.8	39.3	31.4	38.1	53.3	45.5	
NORM	68.1	62.0	70.1	71.5	68.8	.	70.0	73.6	68.8	66.8	68.7	70.6	69.0	.	87.7	81.9	.	83.4	83.3	86.7	
DISTRICT 7																					
NR	439	440	441	442	443	444	449	450	453	454	455	456	458	461	463	464	467	469	470	473	474
DAG	ROELOF ARENDS VEEN	SCHE VE NINGEN	AM STER DAM	BOS KOOP	GOUDA	KAT WIJK	DELFT	NU MANS DORP	BERG SCHEN HOEK	LISSE	STRIJ EN	OOST VOORNE	AALS MEER	BAREN DRECHT	N.HEL VOET	BRIEL LE	POORTU GAAL	LEIDEN	ZEG VELD	R'DAM WH	VALKEN BURG VK
1
2	3.1	12.4	1.0	0.2	0.5	10.6	0.2	1.5	0.2	3.5	1.4	0.6	2.7	0.8	1.5	0.8	1.0	1.2	.	0.5	11.3
3	7.3	6.2	11.0	4.0	3.9	9.3	4.6	7.7	3.5	5.6	2.6	8.7	7.9	2.9	4.4	5.9	4.0	4.7	0.2	3.5	7.0
4	16.9	21.5	7.6	14.9	8.8	12.7	17.7	1.8	11.8	3.9	2.3	4.4	5.4	3.7	4.0	5.7	6.5	23.5	3.5	3.7	10.9
5	11.9	6.2	28.5	12.2	9.5	7.3	14.2	5.2	16.2	9.0	2.9	3.5	22.6	4.1	1.9	2.3	5.7	8.2	17.0	4.7	9.9
6	0.5	0.6	0.5	0.2	0.4	0.2	0.4	0.1	.	0.4	0.1	.	1.7	.	.	0.2	0.5	12.1	.	0.1	.
7	.	0.3	0.2	.	.	0.8	0.4	.	.	0.8	.	.	0.8	0.4
8
9
10	0.3	.	0.3
11
12
13	0.4	0.4	0.1	0.1	0.3	.	0.2	.	0.4	0.2	0.2	0.5	.	0.2	0.5	0.2	1.5	.	0.6	0.2	
14	.	0.7	0.2	0.1	.	.	0.2	.	0.1	0.1	.	0.4	0.3	.	0.1	0.1	.	0.6	0.1	.	
15	6.0	5.0	1.3	2.9	1.8	5.3	2.2	3.0	3.1	4.1	2.1	1.3	2.7	9.2	1.9	2.9	1.9	5.7	4.8	3.1	5.1
16	0.3	0.1	0.2	0.2	.	0.4	0.1	0.4
17
18
19	0.1
20
21
22	0.1
23	0.1
24
25
26
27
28
29
30	3.7	1.5	3.0	2.4	1.9	1.8	1.1	0.6	1.0	2.1	2.6	1.3	1.8	3.2	1.3	0.9	2.1	2.7	3.1	0.8	4.1
I	39.7	47.2	48.8	31.5	23.4	40.9	37.8	16.3	31.7	23.2	9.3	17.2	41.1	11.5	11.8	14.7	17.4	38.1	32.8	12.4	39.6
NORM	24.8	24.3	26.1	24.4	22.3	24.0	21.2	21.0	22.0	25.0	23.0	21.6	24.6	23.6	25.3	23.4	21.5	25.3	21.3	23.1	23.8
II	6.4	6.1	1.6	3.1	2.4	5.4	2.8	3.2	3.6	4.9	2.4	2.2	3.0	9.4	2.0	3.4	2.2	7.2	5.4	3.8	5.7
NORM	32.6	35.0	29.0	30.0	29.5	33.2	31.7	29.9	31.7	31.9	29.9	32.3	30.0	31.3	31.8	33.2	33.9	33.2	26.9	32.2	32.9
III	3.7	1.5	3.0	2.4	2.0	1.8	1.1	0.6	1.0	2.1	2.6	1.3	1.8	3.2	1.3	0.9	2.2	2.7	3.1	0.8	4.1
NORM	27.9	32.3	28.1	27.3	26.2	31.2	31.4	24.1	27.8	28.2	23.1	29.7	27.7	26.6	24.8	30.2	27.7	29.8	24.1	27.2	29.4
MND	49.8	54.8	53.4	37.0	27.8	48.1	41.7	20.1	36.3	30.2	14.3	20.7	45.9	24.1	15.1	19.0	21.8	48.0	41.3	17.0	49.4
NORM	85.4	91.6	83.2	81.6	78.0	88.4	84.4	75.0	81.5	85.1	76.0	83.6	82.4	81.6	81.9	86.8	83.2	88.2	72.3	82.5	86.2

SEPTEMBER 2009

NEERSLAG 8-8 UUR (MM)

NR	DISTRICT 7											DISTRICT 8								
	477	479	480	481	482	483	548	559	561	563	572	328	329	336	350	509	510	514	523	541
DAG	H.VAN H'LAND M'PAD	MAAS LAND	HON SELERSSCHO DIJK	VOOR TEN	HENDRIKIM- IDO BACHT	LOENEN AMPEN LEK	AD VECHT	VLEU TEN	BEN SCHOP	WEESSP	AB COUDE	HEERDE	WAPEN VELD	OLDE BROEK	ELBURG	DOORN	VAAS SEN	WIJK EPE	B/DUUR STEDE	ARNHEM
1	0.1
2	1.1	.	1.0	2.1	0.9	0.7	0.2	1.4	1.2	0.6	0.5	2.1	2.5*	2.9	2.4	2.5	4.0	2.3	4.1	3.1
3	9.0	6.8	7.8	8.0	6.3	3.8	3.2	3.1	4.1	2.6	3.0	2.5	2.9	2.0	2.1	2.7	4.2	3.0	3.5	2.4
4	6.2	12.9	7.5	22.9	4.3	3.1	29.1	6.0	2.3	7.7	31.7	13.2	9.5	9.2	6.1	1.9	16.2	15.5	2.3	1.3
5	3.9	3.5	5.7	6.0	4.0	7.3	26.2	21.5	10.8	27.3	27.6	12.9	12.3	11.0	14.5	18.2	24.4	17.4	11.1	23.1
6	.	.	.	0.5	0.2	.	0.5	0.3	0.2	0.9	0.5	2.6	1.5	2.5	0.8	0.5	7.4	0.1	.	.
7	0.4	0.2	0.2	0.4	0.5	0.5
8	0.1	.	0.1	.	.	.	0.2	.	.	.
9	0.1
10	0.2	0.3	0.4	.	.	0.1	.	.	0.2	.	0.9	.	0.1	.
11	0.3	0.2
12	0.1	.	.	.	0.1	0.6	.	0.6
13	.	0.2	0.1	0.1	0.1	0.6	0.1	0.2	.	0.3	0.3	.	0.3	0.5	0.5
14	0.6	0.2	0.4	0.2	.	.	0.5	0.2	.	.	0.2	0.5	0.2	0.5	1.2	0.4	0.9	0.5	.	0.7
15	1.8	2.0	1.6	7.4	3.8	2.8	7.5	0.3	1.1	2.6	3.8	9.2	11.1	9.1	7.6	4.6	8.6	11.6	3.0	2.8
16	0.1	.	.	0.5	.	.	1.3	0.1	0.1	0.7	1.0	2.9	2.1	1.7	1.3	0.1	4.5	1.7	0.2	1.1
17	0.1
18
19	0.2
20	0.3
21
22
23
24
25
26	0.1	0.1
27
28
29	0.2	.	.	0.1	.	0.2	0.1	0.1	.	0.1	0.3	.	0.1
30	1.0	0.8	0.8	1.8	0.2	1.5	1.4	2.4	2.0	1.7	0.4	2.4	3.6	2.1	3.0	2.3	3.0	3.7	1.0	0.8
I NORM	20.8	23.4	22.2	39.9	15.8	14.9	59.2	32.6	19.0	39.6	63.9	33.4	29.0*	27.6	25.9	26.0	56.2	39.4	21.0	30.0
II NORM	2.5	2.4	2.1	8.2	4.7	3.4	9.4	0.6	1.3	3.3	5.0	12.6	13.6	11.9	10.1	6.0	14.5	13.8	3.5	5.1
III NORM	1.0	0.8	0.8	1.8	0.3	1.5	1.4	2.6	2.0	1.7	0.5	2.4	3.9	2.2	3.1	2.3	3.1	4.0	1.0	0.9
MND NORM	24.3	26.6	25.1	49.9	20.8	19.8	70.0	35.8	22.3	44.6	69.4	48.4	46.5	41.7	39.1	34.3	73.8	57.2	25.5	36.0
							78.1	74.2	70.7	77.1	81.9	72.6	76.5	80.0	68.6		78.0	76.2	63.2	75.7

DISTRICT 8

NR	DISTRICT 8											DISTRICT 8									
	542	543	546	547	550	557	558	560	564	565	567	570	571	573	576	578	579	580	582	583	591
DAG	PUT TEN	APEL DOORN	WOUDEN BERG	NIJ KERK	DE BILT	EER BEEK	LUN TEREN	AME RONGEN	HULS HORST	VOORT HUI ZEN	KOOT WIJK	ELS PEET	HARS KAMP	BEEK BERGEN	SPA KEN BURG	OOSTER BEEK	VEE NEN DAAL	BARNE VELD	HA MERS VELD	WAGE NINGEN PD	DEE LEN
1
2	2.5	3.0	3.5	1.8	1.4	2.4	4.9	4.8	2.7	2.5	4.3	3.2	4.0	3.2	1.3	3.7	6.4	3.5	2.5	3.9	3.7
3	3.1	4.1	3.1	2.5	4.4	3.3	3.4	3.6	2.5	3.0	4.6	2.7	4.4	4.5	2.8	4.5	5.0	3.8	4.0	5.3	5.0
4	23.2	2.5	1.8	23.3	4.6	4.5	1.9	2.8	10.8	3.9	2.7	27.5	3.8	3.7	32.5	1.9	4.7	7.4	7.5	3.8	5.8
5	28.0	26.8	19.6	28.5	18.3	20.6	28.0	14.1	10.5	36.1	33.7	20.3	38.4	27.5	26.3	20.5	13.7	38.0	22.0	10.0	28.3
6	1.1	.	0.2	1.5	0.1	4.8	0.2	.	5.5	1.0	3.9	1.4	3.5	3.7	2.5	.	0.3	0.8	0.6	.	2.6
7	0.1
8
9	0.1	.	.	.	0.2
10	0.1	0.3	.	0.3	0.2	.	0.3	0.3	0.2	.	0.2	.	.	.	0.6	0.2	.
11	0.1	.	.	0.1
12	0.1	0.8	0.1	.	.	0.3	.	.	0.3	.	.	0.3	0.1	0.1	0.2	.	.	.	0.4	.	.
13	0.3	0.2	1.4	0.6	0.1	.	0.2	0.7	0.7	0.5	0.4	0.4	0.9	0.1	0.5	.	.	0.4	1.1	0.1	0.5
14	0.1	1.7	.	0.3	1.1	0.4	.	0.4	0.3	0.4	0.4	1.2	0.6	0.3	.	0.8	0.2	.	0.2	.	0.9
15	6.2	6.2	6.4	6.0	3.5	7.8	5.3	3.3	10.1	7.6	7.9	8.1	9.2	5.4	5.4	4.1	4.2	8.1	7.0	2.9	9.5
16	1.2	2.2	.	0.5	0.1	0.9	0.2	0.1	2.1	0.4	1.1	3.9	0.4	2.3	1.7	0.5	.	0.2	.	.	0.5
17	0.1
18	0.1
19
20	0.1
21
22
23
24
25
26
27
28
29	0.1	.	.	0.1	.	.	.	0.3	0.1	0.1	0.1	0.1	0.1	0.6	1.6	0.9	1.5	0.6	.	0.1	.
30	1.6	3.5	0.5	0.8	2.1	0.6	0.6	2.3	3.2	1.7	1.1	3.1	1.1	0.6	1.6	0.9	1.5	0.6	1.6	1.6	0.6
I NORM	57.9	36.4	28.2	57.6	29.0	35.9	38.4	25.6	32.4	46.5	49.6	55.4	54.3	42.6	65.6	30.6	30.1	53.5	36.6	23.6	45.6
II NORM	7.9	11.1	7.9	7.1	4.1	9.9	6.4	4.1	13.9	8.8	9.8	13.9	11.2	8.2	7.8	5.4	4.7	8.7	8.7	3.1	11.4
III NORM	1.7	3.5	0.5	0.9	2.1	0.6	0.6	2.3	3.5	1.8	1.2	3.2	1.2	0.6	1.6	0.9	1.5	0.6	0.6	1.6	0.7
MND NORM	67.5	51.0	36.6	65.6	35.2	46.4	45.4	32.0	49.8	57.1	60.6	72.5	66.7	51.4	75.0	36.9	36.3	62.8	45.9	28.3	57.7
	75.4	75.1	68.2	65.5	72.6	73.7	69.4	72.1	74.0	72.2	76.1	78.5	69.7	78.8	66.9	73.6	68.8	70.0	72.0	68.7	73.6

SEPTEMBER 2009

NEERSLAG 8-8 UUR (MM)

DISTRICT 8				DISTRICT 9																
NR	593	595	596	588	645	663	666	667	669	673	674	678	679	680	682	683	684	686	688	689
DAG	LAREN	SOEST	EEMNES	DUI VEN	HENGE LO (GLD)	LOCHEM	WIN TERS WIJK	DOETIN CHEM	BOR CULO	GEN DRIN GEN	REKKENALMEN	HERWEN	AAL TEN	MAR KELO	LICH TEN VOORDE	LIE VELDE	WOOLD	HUP SEL	DEVEN TER	
1
2	1.5	1.9	1.4	1.9	1.6	1.9	2.0	2.5	2.1	2.2	2.6	1.7	1.5	2.4	2.1	2.9	2.6	3.3	2.3	2.3
3	3.3	3.6	2.7	1.7	1.8	2.1	2.9	3.5	2.4	3.2	2.8	2.2	3.7	3.7	2.8	3.5	3.3	4.8	3.0*	2.3
4	29.6	8.6	32.5	0.2	.	3.1	0.2	.	0.7	1.3	0.5	5.1	1.4	2.2	5.0	0.4	0.8	3.8	0.4	1.9
5	36.2	28.0	24.6	12.9	16.8	16.5	18.3	17.3	12.2	10.7	13.5	16.2	15.0	21.0	17.3	16.4	11.4	13.8	11.9	25.5
6	.	0.4	1.9	0.1	1.7	3.2	8.0	4.0	2.1	.	5.6	3.2	.	3.5	1.2	3.4	3.0	8.3	2.8	3.3
7	0.2	.	0.1	0.1
8	.	.	0.2
9
10	.	0.1	0.2	.	0.3	0.7	0.6	0.4	0.6	0.8	0.5	0.3	0.6	0.6	0.2	0.2	0.4	.	0.4	.
11	0.9	.	0.1	0.3	0.2	.	.
12	0.2	0.2	0.4
13	.	0.4	0.2	.	.	0.5	0.3	.	0.3	.	0.2	0.2	0.2	.	0.8	.	0.2	0.5	.	.
14	0.4	0.2	0.4	.	0.9	1.8	3.1	0.3	2.3	0.7	0.1	0.5	.	0.8	0.8	2.6	0.8	2.4	0.7	1.7
15	9.8	5.0	7.6	3.5	7.0	6.4	6.5	8.0	15.5	6.6	9.2	6.5	3.5	6.7	8.8	6.9	8.7	6.9	7.2	7.9
16	1.0	0.2	1.3	.	3.5	0.4	0.5	0.2	.	0.6	1.2	0.8	.	2.4	1.6	0.2	0.9	2.1	0.9	2.2
17	0.1
18
19
20
21
22
23
24
25
26
27
28
29	.	.	.	0.1	0.1	.
30	5.5	0.8	1.2	0.2	0.4	1.6	0.9	.	1.2	.	1.7	1.1	1.0	0.7	2.1	.	1.3	1.1	0.8	2.0
I NORM	70.8	42.6	63.6	16.8	22.2	27.5	32.0	27.7	20.1	18.2	25.5	28.7	22.2	33.4	28.6	26.8	21.5	34.0	20.8*	35.4
II NORM	11.4	6.0	9.9	3.5	11.4	9.1	10.4	8.5	18.1	7.9	10.7	8.0	3.7	10.8	12.0	9.9	10.7	11.8	9.3	11.8
III NORM	5.5	0.8	1.2	0.3	0.4	1.6	0.9	.	1.2	.	1.7	1.1	1.0	0.7	2.1	.	1.3	1.1	0.9	2.0
MND NORM	87.7	49.4	74.7	20.6	34.0	38.2	43.3	36.2	39.4	26.1	37.9	37.8	26.9	44.9	42.7	36.7	33.5	46.9	31.0	49.2
68.4				68.4		68.4	71.1	69.8	69.4	64.0	69.0	69.1	68.3	68.9	71.7	70.6				
DISTRICT 10				DISTRICT 11																
NR	434	465	539	549	562	569	584	589	830	835	836	840	910	917	446	447	462	471	705	733
DAG	GROOT AMMERS	OU AL BLAS	NIJ MEGEN	CULEM BORG	TIEL	HEU MEN	GELDER MALSEN	ZET TEN	HER WIJNEN	ANDEL	GORIN CHEM	NIEU WEN DIJK	AMMER ZODEN	ZALT BOMMEL	GOEDE REEDE	DEN BOMMEL	DIRKS LAND	OU DORP POLDER	BRES KENS	VLIS SINGEN
1
2	1.2	1.0	1.6	2.9	4.9	1.8	2.9	3.5	4.1	3.9	2.2	2.3	4.1	3.7	0.3	3.8	4.4	0.2	0.4	0.1
3	3.8	3.8	2.4	3.4	3.8	3.4	3.9	4.9	2.9	2.8	3.5	2.7	4.8	3.6	6.1	4.0	5.5	8.1	5.3	6.8
4	1.4	4.1	0.2	3.4	2.7	0.3	0.7	0.3	0.4	0.5	7.1	.	0.5	0.4	2.6	0.6	2.3	2.1	0.2	0.2
5	6.0	5.4	15.0	12.9	10.5	11.3	9.7	13.8	4.6	6.2	8.2	3.9	4.1	4.2	3.6	3.8	7.0	4.2	4.4	2.1
6	.	.	0.3	0.7	.	.	0.1	.	0.1	0.1	0.2	.	.	0.1	0.2
7
8	0.1
9
10	0.2	.	0.1	0.1	.	2.9	.	0.3	.	.	0.4
11
12	.	.	.	0.5	0.1	0.1	0.2	.	.	0.2
13	0.1	0.3	0.4	.	0.1	0.6	.	0.3	.	.	0.2	0.1	0.2	0.3	.	0.2
14	.	.	0.5	1.1	0.3	0.7	0.3	0.3	0.1	.	0.1	0.2	0.7	0.5	.	.
15	5.1	4.4	4.8	2.4	2.1	3.0	1.8	2.4	3.1	3.6	2.9	2.9	2.1	3.4	3.1	9.6	2.0	1.2	2.0	1.3
16	0.1	.	0.7	0.1	.	0.7	.	.	0.1	.	0.1	.	.	0.1	.	.	0.1	.	.	.
17
18
19
20
21
22
23	.	0.1
24	0.1	0.5	.
25
26
27
28
29	0.1
30	0.6	1.1	1.8	0.9	1.7	1.3	0.8	2.0	1.1	0.5	0.8	1.9	1.7	1.6	0.8	0.4	1.2	0.8	.	0.1
I NORM	12.6	14.3	19.6	23.4	21.9	19.7	17.3	22.9	12.1	13.5	21.6	8.9	13.5	12.0	12.8	12.2	19.2	14.6	10.3	9.2
21.4		22.1	21.2	20.3	20.6	20.0	20.9	20.8	21.7	21.4	22.1	20.9	22.6	21.6	24.1	21.6	22.6	22.2		21.7
II NORM	5.3	4.7	6.4	4.1	2.5	5.0	2.1	3.0	3.2	3.7	3.3	3.2	2.2	3.5	3.4	9.8	2.3	2.2	2.5	1.5
26.8		26.4	27.2	26.4	25.7	24.9	27.5	26.2	26.4	25.5	26.2	25.2	24.5	25.9	32.3	29.6	33.3	31.6		27.7
III NORM	0.6	1.2	1.8	0.9	1.7	1.4	0.8	2.0	1.1	0.5	0.9	1.9	1.7	1.6	0.8	0.4	1.2	0.8	0.5	0.1
24.5		22.7	20.5	19.4	20.3	20.9	21.8	21.0	21.4	21.3	21.7	22.5	20.5	21.2	29.5	24.7	25.7	27.1		22.7
MND NORM	18.5	20.2	27.8	28.4	26.1	26.1	20.2	27.9	16.4	17.7	25.8	14.0	17.4	17.1	17.0	22.4	22.7	17.6	13.3	10.8
72.7		71.2	68.9	66.1	66.5	65.9	70.2	68.0	69.5	68.2	69.9	68.6	67.7	68.7	85.9	75.9	81.6	81.0		72.2

SEPTEMBER 2009

NEERSLAG 8-8 UUR (MM)

DISTRICT 11

NR	735	736	737	738	740	741	742	743	744	746	747	749	750	751	752	754	755	756	757	758	760	
DAG	KAPEL LE	BROU WERS HAVEN	KERK WERVE	BIER VLIET	ST KRUIS	STAVE NISSE	TER NEU ZEN	NOORD GOUWE	ANNA JACOBA POLDER	WEST KAPEL LE	KRAB BEN DIJKE	WILHEL MINA DORP	RIL LAND	VROU WEN POLDER	HAAM STEDE	OVE ZANDE	KORT GENE	MIDDEL BURG	THOLEN	WOL PH'RTS DIJK	'S HEE REN HOEK	
1
2	0.6	4.2	3.7	.	0.4	0.9	0.4	9.6	2.3	1.1	1.3	1.1	1.8	1.9	0.9	0.2	1.0	1.7	0.6	2.2	0.4	
3	3.3	5.0	5.2	3.7	3.5	5.1	2.9	5.1	5.1	11.5	3.1	4.6	2.7	7.8	4.2	4.0	7.4	6.0	3.1	6.4	6.6	
4	0.8	0.2	0.2	4.5	1.9	3.8	4.4	1.4	1.0	1.6	2.5	1.7	2.5	0.2	1.2	0.1	2.0	.	0.2	0.6	1.6	
5	3.2	9.5	10.4	3.6	2.3	3.4	6.4	9.6	5.3	11.2	2.3	2.9	1.6	11.0	4.7	3.4	1.9	2.2	2.8	7.3	4.8	
6	0.3	0.1	.	.	0.1	0.1	0.3
7	0.1	.
8	0.1	.
9	0.1	.
10	0.2
11
12
13	0.2	.	0.2	0.2	0.3	0.3	0.3	.	.	.	0.2	0.2	.	.	.	0.2	
14	.	0.7	0.2	0.1	0.3	0.2	.	.	0.2	0.2	0.3	.	0.3	0.3	0.3	.	
15	1.9	1.2	1.1	2.8	3.0	5.1	5.6	1.8	6.2	3.1	2.8	3.1	2.0	2.0	1.5	1.8	4.4	4.3	1.3	4.5	3.4	
16	0.4	0.2	0.1	0.1	
17
18
19
20
21
22
23
24	.	.	0.1	.	0.2	.	0.2	.	.	.	1.0	.	0.9	.	.	1.0	
25	0.1
26
27
28
29
30	0.4	0.3	0.5	0.4	.	0.1	0.5	0.5	0.7	.	0.2	0.4	.	0.4	.	.	0.4	
I	8.2	18.9	19.5	11.8	8.1	13.2	14.3	25.7	13.7	25.4	9.2	10.4	8.6	20.9	11.1	7.7	12.3	9.9	6.7	16.9	13.7	
NORM	22.8	22.9	21.6	19.9	21.9	23.4	18.6	23.1	23.3	21.1	20.3	22.2	21.5	23.8	23.8	21.0	21.7	22.0	24.1	23.1	22.4	
II	2.1	1.9	1.5	3.1	3.3	5.8	5.6	1.8	6.2	3.4	3.2	3.4	2.0	2.2	1.7	2.4	4.7	4.6	1.6	4.8	3.6	
NORM	25.0	30.2	30.5	24.7	26.4	29.7	24.4	28.2	30.5	25.6	27.9	29.4	27.0	29.0	30.6	26.4	27.3	28.2	31.2	27.6	28.1	
III	0.4	0.3	0.6	.	0.2	.	0.2	0.4	.	0.1	1.5	0.5	1.6	.	0.2	1.4	.	0.4	.	.	0.5	
NORM	27.1	25.8	26.3	22.6	24.0	26.2	21.2	24.9	25.6	25.2	23.8	28.0	23.4	26.5	26.9	26.5	26.2	24.6	24.4	24.7	26.5	
MND	10.7	21.1	21.6	14.9	11.6	19.0	20.1	27.9	19.9	28.9	13.9	14.3	12.2	23.1	13.0	11.5	17.0	14.9	8.3	21.7	17.8	
NORM	74.9	78.8	78.4	67.2	72.3	79.2	64.3	76.2	79.5	71.9	72.0	79.6	71.9	79.2	81.3	73.9	75.3	74.9	79.6	75.4	77.0	

DISTRICT 11

DISTRICT 12

DISTRICT 13

NR	761	762	763	764	767	770	828	829	832	833	834	837	838	839	841	827	831	843	844	
DAG	PHI LIP PINE	SCHOON DIJKE	CAD ZAND	KLOOS TER ZANDE	KA PELLE BRUG	WEST DORPE	OUDEN BOSCH	ZUN DERT	BERGEN O/ZOOM	OOS TER HOUT	CHAAM	STEEN BERGEN	GINNE KEN	HOOGER HEIDE	KLUN DERT	TIL BURG	ES BEEK	GILZE RIJEN	CA PELLE	
1
2	.	.	0.2	0.8	3.1	1.8	3.6	3.4	0.9	4.6	3.6	0.8	3.0	3.7	1.7	3.9	3.4	4.4	2.5	
3	3.7	5.8	5.5	1.5	4.1	3.9	3.6	5.1	3.0	3.8	4.5	3.8	3.1	3.1	2.5	2.7	3.1	4.5	2.5	
4	6.4	1.3	1.0	4.3	0.9	1.1	.	4.2	.	.	3.0	.	2.1	1.7	0.6	3.4	2.3	1.5	.	
5	3.6	4.6	1.3	3.0	7.4	2.1	3.3	3.7	1.5	2.4	2.4	5.3	2.4	1.6	3.0	1.2	2.7	2.2	1.0	
6	0.2	0.1	.	2.1	0.1	.	.	.	0.2	.	
7	
8	
9	
10	.	.	.	0.1	0.5	0.1	.	0.3	.	.	0.3	.	0.3	0.6	0.2	.	0.3	0.2	.	
11	
12	0.1	
13	0.1	0.2	.	0.1	0.3	0.1	0.1	
14	0.3	.	0.4	.	.	.	0.3	.	.	.	0.1	.	.	0.3	0.1	
15	4.2	2.4	4.0	2.8	3.4	3.7	3.0	2.9	1.6	2.4	3.6	1.6	1.9	3.0	2.0	3.1	6.9	2.0	1.4	
16	0.1	.	0.1	0.2	
17	
18	
19	0.1	
20	0.3	0.2	
21	
22	
23	
24	0.3	.	0.1	1.0	0.5	1.1	.	0.8	.	0.7	0.3	.	.	0.9	0.5	.	1.2	.	0.6	
25	
26	
27	
28	
29	
30	.	.	.	0.5	0.1	.	0.2	.	.	0.3	0.2	.	.	0.2	0.4	0.3	0.5	0.5	0.9	
I	13.7	11.7	8.0	9.7	16.2	9.1	10.5	18.8	5.4	10.8	13.8	9.9	10.9	10.8	8.0	11.2	11.8	13.0	6.0	
NORM	20.6	21.2	21.6	20.2	22.6	.	23.0	25.1	23.4	24.8	24.7	25.7	25.5	21.7	24.1	21.8	20.7	23.8	24.4	
II	4.6	2.6	4.4	2.9	3.7	3.8	3.6	3.0	1.6	2.4	3.9	1.6	2.2	3.5	2.2	3.1	6.9	2.0	1.4	
NORM	24.3	26.0	29.4	27.6	27.2	.	29.8	31.5	30.9	26.7	26.5	31.3	26.2	30.0	31.4	25.6	26.8	25.5	24.6	
III	0.3	.	0.1	1.5	0.6	1.1	0.2	0.8	.	1.0	0.5	.	.	1.1	0.9	0.3	1.7	0.5	1.5	
NORM	20.7	23.8	25.6	25.7	22.8	.	22.7	23.2	23.0	22.7	22.6	24.0	22.7	24.1	24.2	23.0	23.4	21.2	21.2	
MND	18.6	14.3	12.5	14.1	20.5	14.0	14.3	22.6	7.0	14.2	18.2	11.5	13.1	15.4	11.1	14.6	20.4	15.5	8.9	
NORM	65.6	71.1	76.5	73.5	72.6	.	75.5	79.9	77.3	74.3	73.8	81.0	74.4	75.7	79.7	70.5	70.8	70.5	70.2	

DISTRICT 13

NR	892	896	899	901	902	903	904	905	906	907	908	909	911	912	914	915	918	919	920
DAG	GIERS BER GEN	HEL MOND	GEMERT	NU LAND	EIND HOVEN	MEGEN	SOME REN	ST ANTHO NIS	OIR SCHOT	BOX TEL	DEURNE	MILL	DIN THER	LEENDE	OSS	EERSEL	MAAR HEEZE	EIND HOVEN VB	VOLKEL
1
2	6.6	1.0	0.8	7.2	2.3	2.6	0.8	1.3	3.6	3.6	2.0	2.2	3.4	0.9	2.2	2.7	1.0	1.0	2.2
3	5.4	4.1	3.0	3.3	6.0	3.5	5.0	4.5	2.0	4.1	7.3	3.7	3.2	5.7	2.9	3.9	4.3	4.4	3.5
4	.	1.4	1.2	0.5	1.9	0.4	1.7	1.4	2.5	1.1	2.5	1.5	1.8	1.6	0.2	7.1	1.9	2.4	1.5
5	3.8	2.0	2.6	5.0	7.0	10.4	1.3	4.5	1.9	3.5	1.6	5.0	4.2	3.7	5.9	2.5	2.3	2.0	4.7
6	0.6	0.5	0.1	1.5	.
7
8
9
10	.	0.8	.	.	0.2	0.2	1.5	1.3	0.1	0.3	3.3	0.7	0.2	0.7	0.1	.	1.4	0.2	0.9
11	0.3
12
13	.	.	0.2	0.5	.	0.3	0.3	0.3	.	.	0.3	0.1	.	0.7	0.6	.	0.7	.	0.1
14	.	0.2	0.7	.	0.1	0.5	0.1	0.3	0.2	0.2	0.3	0.1	0.3	0.1	0.1	.	0.5	.	.
15	2.6	11.9	7.6	2.9	13.7	5.0	13.9	6.9	8.1	3.8	11.0	6.5	3.2	17.5	3.0	11.1	13.2	5.9	3.9
16	.	.	.	0.5	.	0.3	0.4	0.2	.	0.1	.	0.9	0.4	0.3	0.4	.	0.3	.	0.7
17	0.1
18
19
20	.	.	.	0.4	0.3	.	.	0.1
21
22
23
24	0.3	0.5	1.5	.	0.8	.	0.9	1.9	.	1.1	0.7	0.6	1.3	1.8	.	2.0	1.6	0.5	1.4
25
26
27
28
29	0.2
30	2.4	1.7	0.6	1.9	0.5	1.3	1.1	1.3	0.2	1.6	0.6	1.9	0.7	0.7	0.6	0.1	0.6	0.2	1.0
I	15.8	9.3	7.6	16.0	18.0	17.1	10.3	13.0	10.1	12.6	16.7	13.1	12.8	12.6	11.3	16.7	11.0	11.5	12.8
NORM	22.4	22.5	22.3	21.3	20.6	20.6	22.1	21.1	21.2	20.6	20.6	20.0	21.4	18.9	21.4	20.2	20.9	21.6	
II	2.9	12.1	8.5	4.3	13.8	6.1	14.7	7.7	8.3	4.1	11.6	7.7	3.9	18.6	4.1	11.4	14.7	5.9	4.8
NORM	23.9	21.9	25.7	25.2	26.7	21.5	24.4	23.7	23.9	21.8	25.4	23.4	22.9	23.3	24.1	22.2	24.2	25.2	
III	2.7	2.2	2.1	1.9	1.3	1.3	2.0	3.2	0.2	2.7	1.3	2.7	2.0	2.5	0.6	2.1	2.2	0.7	2.4
NORM	19.2	19.0	22.2	19.4	21.8	18.3	19.5	22.1	21.1	17.1	22.2	22.4	18.4	21.3	19.2	16.7	19.3	20.9	
MND	21.4	23.6	18.2	22.2	33.1	24.5	27.0	23.9	18.6	19.4	29.6	23.5	18.7	33.7	16.0	30.2	27.9	18.1	20.0
NORM	65.5	63.4	70.2	65.9	69.1	60.4	66.0	66.9	66.2	59.6	68.2	65.7	62.6	63.5	64.6	59.1	64.5	67.6	

DISTRICT 14

NR	883	897	913	921	922	923	961	964	967	970	977
DAG	SEVE NUM	VENLO	IJSSSEL STEYN	SIEBEN GE VENRAY	WALD	ARCEN	ROER MOND	WEERT	HEI BLOEM	STRAMP ROY	REUVER
1
2	2.9	2.9	1.5	1.2	2.2	2.7	2.7	1.4	2.7	3.6	2.8
3	4.4	9.4	5.0	4.4	2.6	4.4	5.4	4.1	4.4	6.5	12.6
4	0.7	0.2	3.0	2.2	3.1	4.2	0.4	0.4	0.4	0.5	0.1
5	1.7	2.0	2.6	2.4	6.4	3.3	1.9	1.5	6.4	1.3	4.5
6	0.9	0.4	1.4	0.5	2.5	10.7	2.9
7	0.1
8
9
10	0.3	.	3.5	2.6	2.3	2.4	0.2	0.9	1.2	0.2	0.3
11	0.6	0.6	.	.	.	0.7	0.5	.	.	.	0.8
12
13	0.7	0.6	.	0.3	0.6	0.5	0.9	0.6	0.8	0.7	1.1
14	0.4	0.7	.	0.7	1.3	0.9	0.6	.	0.3	.	0.6
15	18.7	15.0	9.7	9.7	4.2	11.9	15.4	13.4	11.1	6.7	14.2
16	.	0.1	0.2	.	0.2	.	.
17
18
19	0.3	.
20
21
22
23
24	1.1	1.5	3.0	1.7	0.4	3.2	3.4	2.1	1.2	3.8	1.3
25
26
27
28
29	0.2	.
30	0.6	1.0	0.8	1.0*	1.3	1.0	1.7	0.1	1.0	0.2	1.4
I	10.9	14.5	15.6	12.8	16.6	17.4	12.0	8.8	17.6	22.8	23.3
NORM	20.4	20.4	20.6	20.1	18.8	21.5	19.8	21.1	19.5	23.6	24.7
II	20.4	17.0	9.7	10.7	6.1	14.0	17.6	14.0	12.4	7.7	16.7
NORM	22.5	23.9	22.2	22.2	21.6	23.9	21.5	21.4	21.4	22.6	24.2
III	1.7	2.5	3.8	2.7*	1.7	4.2	5.1	2.2	2.2	4.0	2.9
NORM	16.7	17.2	18.3	18.3	16.5	17.5	16.9	16.7	17.1	18.9	20.7
MND	33.0	34.0	29.1	26.2	24.4	35.6	34.7	25.0	32.2	34.5	42.9
NORM	59.7	61.5	61.1	60.6	56.9	62.9	58.1	59.1	58.0	65.1	69.6

DISTRICT 15

NR	962	963	965	966	968	969	971	973	974
DAG	UBACHS BERG	VAL KEN BURG	SCHAES BERG	SCHIN NEN	VAALS	STEIN	NOOR BEEK	BEEK	BUCH TEN
1
2	2.6	4.3	2.5	4.3	4.2	2.7	4.9	5.2	2.1
3	8.2	8.7	5.4	6.0	2.0	4.5	7.2	4.9	6.2
4	6.1	3.7	3.8	2.1	1.7	4.1	1.1	1.8	2.2
5	2.1	3.9	3.1	1.8	1.3	1.1	2.3	1.5	0.1
6	0.4	0.1	0.2	.	0.6	.	2.6	.	0.5
7	0.2	.	.
8
9
10	0.4	1.0	0.3	.	.	0.3	0.4	1.0	0.1
11	.	0.3	0.8	.	0.9	0.6	0.5	0.5	0.2
12
13	0.7	0.7	0.9	2.2	0.7	0.8	0.7	0.7	0.7
14	0.4	0.7	.	0.7	0.8	0.2	0.1	0.1	0.2
15	7.2	4.2	1.0	0.4	4.6	8.5	2.2	6.8	11.5
16	.	.	0.1	.	.	.	0.1	.	0.1
17	0.1	.	.
18
19	0.6	0.8	0.1	1.0	0.9	0.7	.	0.6	0.6
20
21
22
23
24	4.5	3.0	4.7	5.1	3.9	3.7	0.9	4.3	7.4
25	0.8	1.3	1.4	.	0.7	0.5	1.7	0.3	.
26
27
28
29
30	0.5	0.3	0.1	.	0.5	0.4	0.3	.	.
I	19.8	21.7	15.3	14.2	9.8	12.7	18.7	14.4	11.2
NORM	23.6	24.7	20.9	22.3	26.9	21.1	25.5	20.6	19.8
II	8.5	6.2	9.6	10.0	7.9	10.8	3.7	8.7	13.3
NORM	22.6	24.2	23.1	23.1	27.4	21.5	26.1	20.5	22.3
III	5.8	4.6	6.2	5.1	5.1	4.6	2.9	4.6	7.4
NORM	18.9	20.7	18.0	20.9	20.2	19.3	20.7	19.6	17.5
MND	34.1	32.5	31.1	29.3	22.8	28.1	25.3	27.7	31.9
NORM	65.1	69.6	62.0	66.3	74.5	61.8	72.3	60.6	59.6

SEPTEMBER 2009

NEERSLAG 8-8 UUR (MM)

DISTRICT 15

NR	979	980	981	982
DAG	ECHT	EPEN	OOST- MAAR LAND	SCHIN VELD
1
2	1.7	2.4	4.8	5.0
3	3.7	4.0	9.1	5.4
4	1.5	1.4	2.3	3.4
5	0.3	1.4	0.8	1.0
6	1.1	2.0	3.2	0.6
7
8
9
10	.	0.6	0.1	0.6
11	.	0.5	0.4	0.4
12
13	1.5	0.8	.	1.1
14	0.1	0.8	.	0.4
15	11.3	3.7	9.4	5.7
16	0.1	.	.	.
17
18
19
20
21
22
23
24	5.3	1.1	0.2	5.1
25	0.4	2.1	1.8	0.4
26
27
28
29
30	0.3	0.2	.	0.7
I	8.3	11.8	20.3	16.0
NORM	19.3			
II	13.0	5.8	9.8	7.6
NORM	23.6			
III	6.0	3.4	2.0	6.2
NORM	18.4			
MND	27.3	21.0	32.1	29.8
NORM	61.3			

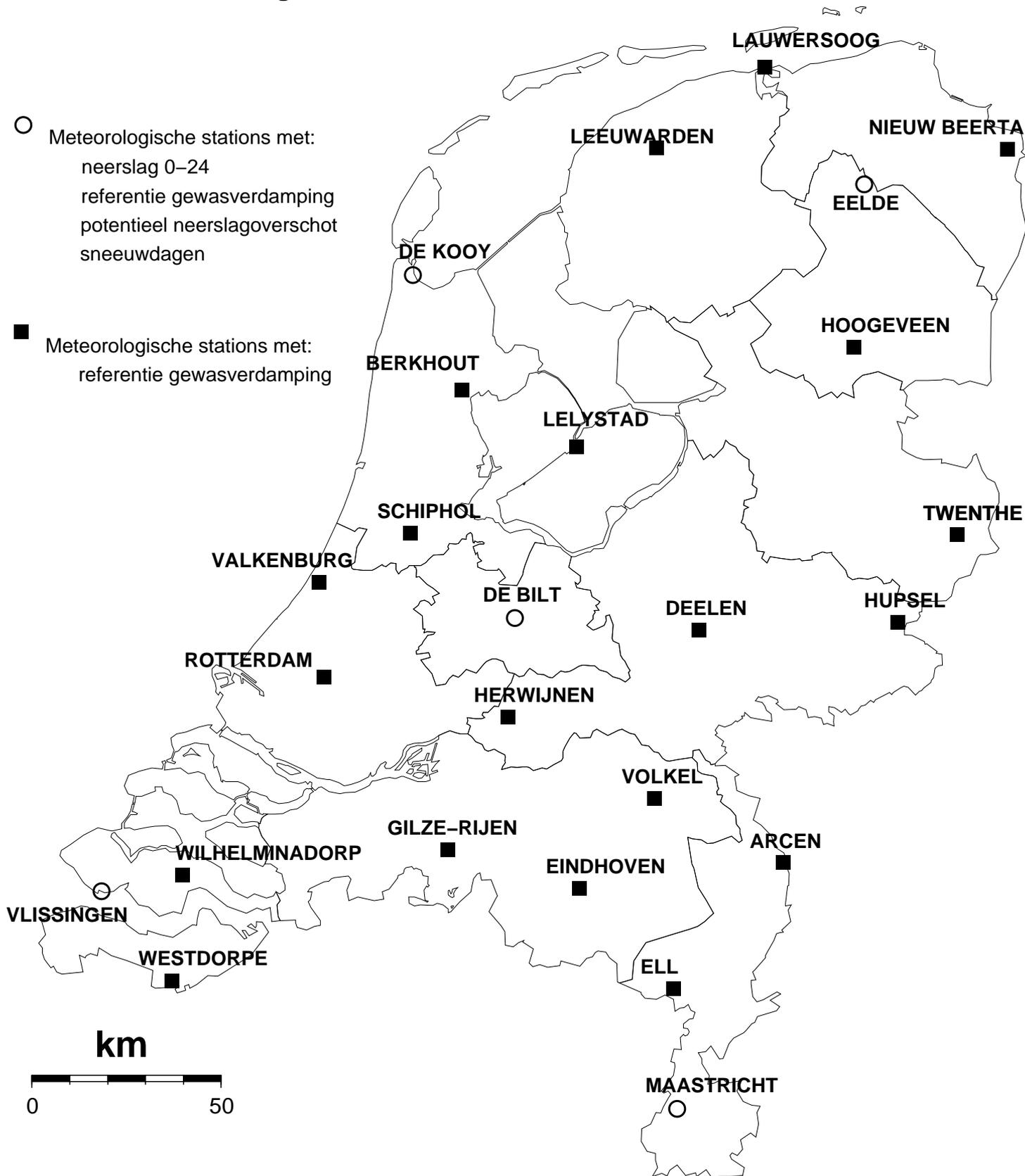
REFERENTIE-GEWASVERDAMPING VOLGENS MAKKINK (MM)

NR	270	277	286	249	269	279	210	240	275	290	344	356	283	323	319	350	370	375	377	391
DAG	LEEU WARDEN	LAU WERS OOG	NIEUW BEERTA	BERK HOUT	LELY STAD	HOOG VEEN	VALKEN BURG	SCHIP HOL	DEE LEN	TWEN THE	R'DAM	HER WIJNEN	HUP SEL	WILHELMINA DORP	WEST DORPE	GILZE RIJEN	EIND HOVEN	VOLKEL	ELL	ARCEN
1	1.9	2.0	1.5	1.7	1.3	1.3	1.6	1.5	1.1	1.6	1.5	1.1	1.5	1.5	1.3	1.0	0.9	1.0	0.8	0.8
2	1.4	1.3	1.8	1.2	2.3	2.3	1.4	1.4	2.4	2.3	1.8	2.7	2.4	2.2	2.1	2.3	2.2	2.2	2.2	2.4
3	1.0	1.1	1.6	1.4	1.6	1.6	1.3	1.2	1.8	1.9	1.3	1.9	2.0	1.9	2.2	2.0	2.4	2.0	2.4	1.8
4	2.2	2.5	2.4	2.5	2.2	2.4	2.2	2.2	1.9	2.1	2.0	2.3	2.1	1.9	1.8	2.1	2.2	2.3	1.8	1.8
5	2.3	1.6	1.4	2.3	3.0	2.0	2.8	2.0	2.0	2.3	2.5	2.7	2.3	2.5	2.7	2.6	1.9	2.2	1.8	2.6
6	1.6	1.9	1.9	1.2	1.6	1.7	1.9	1.5	1.4	1.6	1.7	1.7	1.5	2.0	1.9	1.7	2.0	1.8	1.8	1.9
7	2.4	2.4	2.4	2.7	2.6	2.6	2.9	2.8	2.9	2.7	3.1	2.9	2.8	3.1	3.1	2.9	2.8	2.9	2.8	2.7
8	3.2	3.2	3.2	3.0	3.2	3.1	3.0	3.1	3.2	3.3	3.2	3.2	3.3	3.4	3.3	3.2	3.3	3.3	3.3	3.3
9	1.8	1.6	1.3	1.8	1.3	1.2	2.2	1.8	1.2	1.7	1.6	1.3	1.8	1.7	1.2	1.1	1.4	1.5	2.1	2.2
10	2.1	2.2	2.2	2.6	2.5	2.0	2.4	2.4	2.3	1.8	2.5	2.6	1.7	2.8	2.4	2.3	1.7	1.5	1.0	1.0
11	1.7	2.0	1.8	2.3	1.7	1.6	1.9	2.0	1.6	1.8	1.9	1.9	2.0	2.0	2.2	1.8	1.6	1.6	2.0	1.9
12	1.7	1.7	2.1	1.8	2.7	2.4	2.2	2.2	1.9	1.7	2.3	2.3	1.8	2.5	1.9	2.0	1.9	2.1	2.1	1.9
13	1.8	2.2	2.0	1.3	1.7	1.8	1.2	1.2	1.5	1.6	1.1	1.5	1.6	1.2	1.1	1.3	1.2	1.4	1.4	1.2
14	2.0	2.3	1.5	2.7	2.2	1.6	2.4	2.3	1.3	1.4	2.5	1.7	1.3	2.3	2.0	1.5	1.1	1.1	1.0	1.0
15	1.4	1.4	1.2	0.7	0.7	1.1	0.6	0.6	0.6	0.8	0.4	0.4	0.6	0.8	1.5	0.4	0.7	0.4	1.5	0.6
16	2.3	2.5	2.3	2.4	2.3	2.1	2.4	2.3	1.6	1.2	2.2	1.6	1.4	1.9	0.9	0.9	1.1	1.0	0.8	1.0
17	1.3	1.3	1.6	1.3	1.2	1.3	1.6	1.5	2.5	2.3	2.5	2.6	2.6	2.8	2.8	2.7	2.7	2.6	2.6	2.7
18	2.4	2.4	2.4	2.5	2.7	2.3	2.6	2.6	2.6	2.6	2.6	2.6	2.6	2.8	2.6	2.6	2.6	2.6	2.6	2.6
19	2.5	2.5	2.5	1.8	2.2	2.5	1.9	1.9	2.2	2.5	1.9	1.9	2.5	2.1	2.5	1.9	2.0	2.2	1.9	2.2
20	1.6	1.7	1.7	1.6	1.9	1.4	1.9	1.9	1.6	1.9	2.1	1.6	1.9	2.1	2.1	1.6	1.7	1.6	2.1	2.4
21	2.0	2.1	2.1	2.0	2.2	2.0	1.9	2.0	2.2	2.0	1.9	2.1	2.2	2.1	2.1	2.2	2.2	2.3	2.2	2.2
22	1.4	1.6	1.9	1.7	2.1	1.9	2.0	1.9	2.2	2.2	2.3	2.1	2.2	2.4	2.5	2.1	2.3	2.3	2.4	2.4
23	1.8	1.7	1.9	1.8	1.8	1.4	1.9	1.9	1.2	1.2	1.7	0.9	1.0	0.7	0.8	0.7	0.7	0.7	0.7	0.6
24	1.5	1.9	1.5	1.5	1.8	1.6	1.8	1.8	1.7	1.9	2.2	2.0	2.0	2.4	2.3	2.0	2.1	2.1	1.7	1.6
25	1.3	1.0	0.8	1.3	0.7	0.7	1.5	1.2	1.2	1.2	1.1	1.3	1.6	1.8	2.0	1.5	1.8	1.6	2.0	2.3
26	0.6	0.6	1.2	1.5	2.1	2.1	1.2	1.8	1.7	1.6	1.6	2.0	1.9	1.9	2.2	2.1	1.9	2.1	2.0	2.0
27	1.5	1.5	2.0	1.7	1.9	1.9	1.9	1.7	1.9	2.0	2.1	2.0	2.0	2.0	2.0	2.1	2.1	2.1	2.1	2.1
28	1.0	0.9	1.0	1.1	1.2	1.1	1.3	1.2	1.0	1.0	1.0	1.1	0.8	1.2	1.1	1.2	1.0	1.1	1.0	1.0
29	0.8	0.5	0.7	0.5	0.5	0.7	0.6	0.6	0.7	0.7	0.6	0.7	0.6	0.8	1.1	0.7	0.8	0.8	0.8	0.8
30	0.5	0.5	0.7	0.5	0.5	0.6	0.5	0.5	0.5	0.8	0.4	0.6	0.5	1.1	1.5	0.8	0.9	0.6	0.9	0.7
I	19.9	19.8	19.7	20.4	21.6	20.2	21.7	19.9	20.2	21.3	21.2	22.4	21.4	23.0	22.1	21.0	20.9	20.7	20.0	20.5
II	18.7	20.0	19.1	18.4	19.3	18.1	18.7	18.5	17.4	17.8	19.5	18.1	18.3	20.5	19.6	16.7	16.6	16.6	18.0	17.5
III	12.4	12.3	13.8	13.6	14.7	14.0	14.6	14.6	14.3	14.6	14.9	14.8	14.8	16.7	17.5	15.1	16.0	15.6	15.8	15.7
MND	51.0	52.1	52.6	52.4	55.6	52.3	55.0	53.0	51.9	53.7	55.6	55.3	54.5	60.2	59.2	52.8	53.5	52.9	53.8	53.7

REFERENTIE
GEWASVERDAMPING (MM)NEERSLAG
0-24 UUR (MM)DOORLOPEND POTENTIEEL
NEERSLAGOVERSCHOT (MM)NEERSLAGGEMIDDELDELEN
PER DISTRICT (MM)

NR	235	280	260	310	380	235	280	260	310	380	235	280	260	310	380	D1	D2	D3	D4	
DAG	DE KOOY	EELDE	DE BILT	VLIS SIN GEN	MAAS TRICHT	DE KOOY	EELDE	DE BILT	VLIS SIN GEN	MAAS TRICHT	DE KOOY	EELDE	DE BILT	VLIS SIN GEN	MAAS TRICHT	I	II	III		
1	2.1	1.9	1.2	1.6	1.0	.	6.9	1.3	0.2	6.0	-319	-127	-165	-242	-184	MAAND	34.2	36.8	48.0	34.1
2	1.6	2.0	2.4	1.8	2.2	2.5	1.2	0.9	2.4	0.3	-318	-127	-166	-241	-186	NORM	88.7	78.4	73.2	85.1
3	1.1	1.3	1.4	2.2	1.7	4.7	11.5	6.7	4.1	6.8	-315	-117	-161	-239	-181					
4	2.4	2.6	1.9	1.9	1.3	13.0	3.9	17.5	2.6	1.1	-304	-116	-146	-239	-181		D5	D6	D7	D8
5	2.8	1.5	2.4	3.1	2.1	2.8	12.8	1.3	0.0	0.1	-304	-105	-147	-242	-183					
6	1.4	2.0	1.4	2.3	1.8	.	0.2	0.0	0.0	.	-305	-106	-148	-244	-185	I	31.0	27.0	30.6	40.6
7	2.9	2.5	2.8	3.2	3.1	0.0	0.0	0.0	.	.	-308	-109	-151	-247	-188	II	3.4	8.7	3.9	8.9
8	3.2	3.1	3.2	3.4	3.5	-311	-112	-154	-241	-191	III	3.0	3.8	1.8	1.9
9	2.0	1.5	1.2	1.8	2.8	0.0	0.0	0.0	0.0	1.1	-313	-114	-155	-252	-193					
10	2.5	2.1	2.5	2.7	0.6	.	.	0.0	0.0	0.4	-316	-116	-158	-255	-193	MAAND	37.4	39.5	36.3	51.4
																NORM	74.9	69.7	82.1	72.6
11	2.2	1.8	1.8	2.1	2.1	0.1	0.1	.	.	.	-318	-117	-160	-257	-195					
12	1.9	2.1	2.3	2.3	2.1	0.0	0.4	0.0	.	.	-320	-119	-162	-260	-197		D9	D10	D11	D12
13	1.3	1.8	1.4	1.2	1.3	0.6	0.5	0.3	0.0	0.6	-321	-120	-163	-261	-198					
14	2.9	1.8	2.0	2.2	1.1	0.0	0.1	0.0	1.2	8.2	-324	-122	-165	-262	-191	I	26.0	16.7	13.1	11.0
15	1.6	1.0	0.6	1.0	1.8	0.0	0.2	3.2	0.8	0.9	-325	-123	-162	-262	-192	II	9.9	3.7	3.4	2.7
16	2.8	2.5	1.8	1.6	0.5	.	0.3	.	.	.	-328	-125	-164	-264	-192	III	1.0	1.3	0.5	0.5
17	1.7	1.3	2.3	2.9	2.6	-330	-126	-166	-266	-195					
18	2.6	2.4	2.6	2.7	2.5	-332	-129	-169	-269	-197	MAAND	36.8	21.7	17.0	14.2
19	2.2	2.5	2.2	2.8	2.2	0.6	-334	-131	-171	-272	-199	NORM	69.1	68.7	75.4	76.8
20	1.9	1.4	1.6	2.1	1.9	-336	-133	-173	-274	-201					
21	1.9	2.1	2.1	2.1	2.1	-338	-135	-175	-276	-203		D13	D14	D15	LAND
22	1.4	1.7	2.1	2.6	2.5	0.0	0.0	.	.	.	-340	-136	-177	-279	-206	I	12.6	15.7	14.9	26.6
23	1.9	1.7	1.7	0.7	0.7	0.0	0.0	0.0	0.2	0.3	-342	-138	-179	-279	-206	II	7.8	13.3	8.8	5.0
24	2.1	1.3	2.0	2.7	1.1	.	0.0	.	.	3.8	-344	-139	-181	-282	-203	III	1.7	3.0	4.9	2.7
25	1.7	0.7	0.9	2.0	2.1	-345	-140	-182	-284	-205					
26	0.8	1.0	2.0	2.4	2.3	-346	-141	-184	-286	-208	MAAND	22.1	32.0	28.7	34.4
27	1.7	1.7	1.8	2.3	2.3	-348	-143	-185	-289	-210	NORM	66.0	59.8	65.3	74.5
28	1.1	1.0	1.1	1.5	1.1	0.0	0.5	0.0	.	.	-349	-143	-187	-290	-211					
29	0.7	0.7	0.6	0.9	0.7	1.9	6.3	0.8	0.0	0.0	-348	-138	-186	-291	-212					
30	0.5	0.6	0.5	1.7	1.0	1.1	1.8	1.5	0.1	0.1	-347	-137	-185	-293	-213					
I	22.0	20.5	20.4	24.0	20.1	23.0	36.5	27.7	9.3	15.8	-316	-116	-158	-255	-193					
NORM	20.2	18.6	18.9	21.4	19.8	25.3	23.2	20.2	21.6	20.8										
II	21.1	18.6	18.6	20.9	18.1	0.7	1.6	3.5	2.0	10.3	-336	-133	-173	-274	-201					
NORM	16.7	15																		

Kaart met meteorologische stations

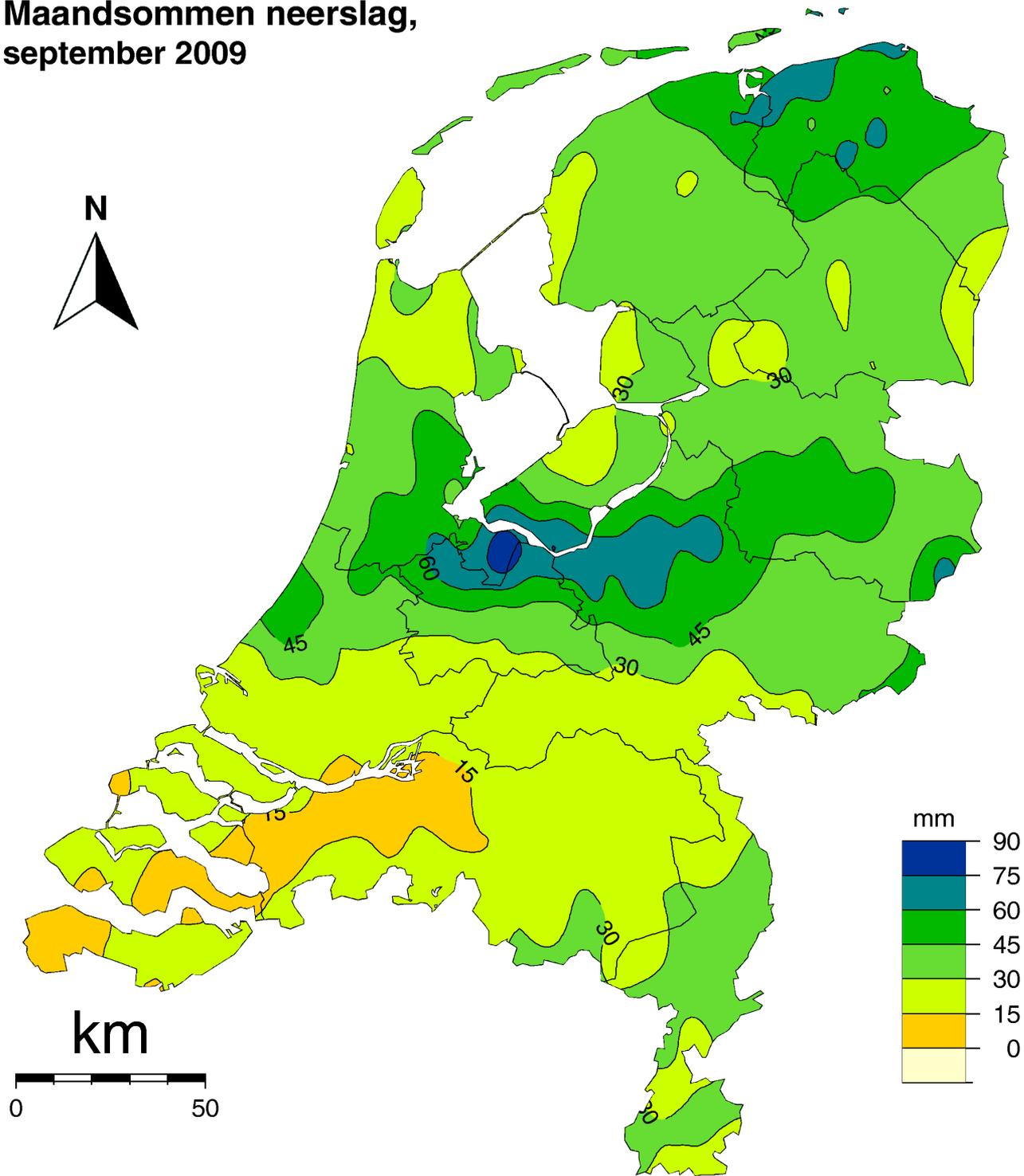


KNMI Neerslagstations, neerslag 08–08 uur UT



(c) 2009, KNMI Klimaatdata en –advies

Maandsommen neerslag, september 2009



(c) 2009, KNMI Klimaatdata en -advies



Dit rapport is een uitgave van:

Koninklijk Nederlands Meteorologisch Instituut
Klimaatdata en -advies
Postbus 201 | 3730 AE De Bilt
www.knmi.nl | klimaatdesk@knmi.nl